

# The Real Reason Liberals Drink Lattes

Diana C. Mutz, University of Pennsylvania Jahnavi S. Rao, Radnor High School

ABSTRACT Are liberals truly more likely to drink lattes than conservatives? In this study, we first use a representative national survey to address this unanswered question. On confirmation, we examine three hypotheses about why this relationship exists. Our results led to a fundamental reinterpretation of what it means to be a "latte liberal."

re liberals more likely to drink lattes than conservatives? Despite the billions of dollars spent on political polling in the United States, this association has yet to be examined. In an article entitled, "Why Do Liberals Drink Lattes?," sociologists DellaPosta, Shi, and Macy (2015) were unable to address *whether* this empirical assertion is true, thus rendering the question of *why* somewhat premature.

Nonetheless, this trope is now a political and journalistic staple. On social media, the phrase "latte liberal" is used, on average, once per minute (socialmention.com 2017). The phrase has enjoyed ongoing popularity in the news, beginning roughly when it was popularized by journalist David Brooks in *The Weekly Standard*. Borrowing Alan Ehrenhalt's term, "latte towns," Brooks (1997) defined latte liberals as upscale, politically left-of-center people who have abandoned political activism for creature comforts:

You know you're in a Latte Town when you can hop right off a bike path, browse in a used bookstore with shelves and shelves of tomes on Marxism the owner can no longer get rid of, and then drink coffee at a place with a punnish name that must have the word "Grounds" in it, before sauntering through an African drum store or a feminist lingerie shop.

If anything, the phrase has gained steam (or perhaps foam) since that time.<sup>1</sup> Beyond journalistic usage, the line between market and political research is now blurred, thereby making it increasingly of interest whether political views are predicted by consumer purchasing behavior (Fischer and Mattson 2009; Hersch 2015). President Obama once unabashedly raised his cup in what became known as the "latte salute." This was viewed as an alienating symbolic gesture because, as one journalist put it, Obama "broke the cardinal rule of not playing to his negative stereotypes" (Rogers 2014).

In this study, we begin by examining the hypothesis that liberals are more likely to drink lattes than are conservatives. To be clear, no one to date has suggested that this oft-asserted relationship is causal. It is unlikely that drinking lattes causes a more liberal ideology or that a more liberal ideology compels one to drink lattes. Instead, we assume this relationship is spurious; that is, some third factor related to both latte drinking and liberal ideology induces a relationship between liberalness and coffee-drinking preferences.

Assuming there is empirical support for a positive relationship between latte drinking and liberal ideology, the challenge is understanding why. Toward that end, we examine four possible explanations. We use the results of these analyses to address the underlying meaning of "latte liberal," a phrase intended as a derogatory term describing those who claim to care more about the poor than their conservative brethren, yet indulge in consumption of high-priced beverages when they could probably make do with a regular cup of joe.

Our first hypothesis is that this relationship occurs because latte consumption is a function of the sheer availability of coffee shops. Although chain coffee shops are everywhere in contemporary America, they are more prevalent in urban areas, where liberals are more likely to live. Because lattes require espresso, and people in urban areas are more likely to have nearby coffee shops, lattes may be simply less available in rural (and more conservative) areas. Figure 1, panel A, diagrams this possibility. The positive relationship between latte consumption and liberalness occurs because both are a function of living in areas with more coffee shops.

A second possibility, illustrated in figure 1, panel B, is that the cost of purchasing one's coffee beverage at a coffee shop means that both latte consumption and liberal ideology are functions of income. According to a 2015 survey, consumers will spend \$3.28, on average, for a cup of regular coffee at a coffee shop; for barista-prepared beverages, the cost can run much higher (Brown 2015). As a result, those with higher incomes find it easier to afford lattes than those with limited incomes. This interpretation fits most squarely within Brooks' (1997) original usage—namely, that latte liberals have upscale incomes and live with high levels of creature comforts, but still think of wealth as somewhat embarrassing (Kelly 2014).

Third, we assess the possibility that this spurious association occurs for reasons related to gender. It is well established in American politics that women are more liberal than men (Kittilson 2016). What is less well known is that women also are more likely to drink lattes. Based on coffee-preference data collected by Zagats, lattes are the favorite drink among women at 22%, with regular coffee trailing closely behind at 19% (Brown 2015). The preferred

Diana C. Mutz is Samuel A. Stouffer Professor of Political Science and Communication at the University of Pennsylvania, and a Non-resident Senior Fellow at the Chicago Council on Global Affairs. She can be reached at mutz@upenn.edu. Jahnavi S. Rao is a recent graduate of Radnor High School in Radnor, Pennsylvania, who will be attending Harvard University. She can be reached at jahnavisrao@gmail.com.

drink among men is regular coffee at 30%, with espresso next best at 14% (Hernandez 2015). Thus, latte-drinking liberals may be a spurious function of women's preferences for lattes.

Why are men averse to lattes? According to qualitative interviews conducted at Starbucks (Tourjee and Ettachfini 2017), men

mostly bad for the United States," liberals have long been more likely to say globalization is good. As illustrated in figure 2, the size of the gap between liberals and conservatives was only 7 percentage points in 2004; however, by 2017, that gap became an enormous 30 percentage points.

We use the results of these analyses to address the underlying meaning of "latte liberal," a phrase intended as a derogatory term describing those who claim to care more about the poor than their conservative brethren, yet indulge in consumption of high-priced beverages when they could probably make do with a regular cup of joe.

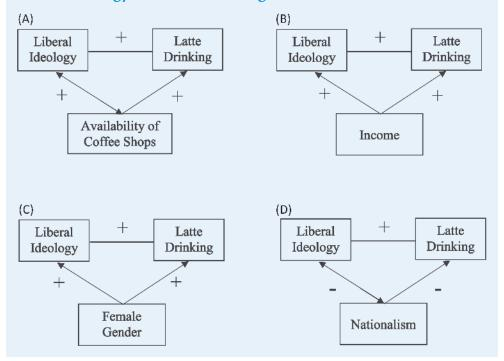
view lattes as "girly" drinks, ordered in hushed tones when ordered at all. This is clearest in the case of the politically-charged pumpkin spice latte, which is apparently "inexorably coded as feminine" (Tourjee and Ettachfini 2017). Indeed, some deem hating on pumpkin spice lattes to be a form of sexism that invalidates women's preferences relative to men's (Timpf 2015). Thus, those who describe lattes as frothy and insubstantial are implicitly indicting women as the same.

A fourth possibility is that conservatives may be less likely to drink lattes as a function of their disdain for globalization. The difference between liberals and conservatives on this issue has come to the fore with Donald Trump's presidency, but the pattern dates back to at least the early twenty-first century. In response to a Chicago Council on Global Affairs national survey asking whether "globalization, especially the increasing connections of our economy with others around the world, is mostly good or On the one hand, lattes consumed in the United States are domestic goods. It would be difficult, if not impossible, under FAA rules, to import a cup of hot latte. On the other hand, the name of a product may be as important as, if not more important than, its actual country of production. For example, in 2003, when the US conflict with France over whether to invade Iraq escalated, there were calls from people including Bill O'Reilly to boycott French products. Even the US House of Representatives cafeteria temporarily renamed its French fries and French toast, "freedom fries" and "freedom toast" (Loughlin 2003).

According to recent evidence in the *Review of Economics and Statistics*, consumers are not particularly adept at identifying foreign products and often misidentify products' national origins due to cues embedded in product names (Pandya and Venkatesan 2016). For example, Tresemmé shampoo, Raison D'Être beer, and other French-sounding products took a hit from consumers in

### Figure 1

## Four Possible Explanations for a Spurious Relationship between Liberal Ideology and Latte Drinking



2003 even though they were American-made products. Based on an analysis of supermarket products, the authors concluded that in 2003, sales decreased for products with French-sounding names—an effect that was particularly strong in areas where American citizens were heavily concentrated (Pandya and Venkatesan 2016).

A burgeoning literature on "consumer ethnocentrism" suggests that high levels of nationalistic sentiment and opposition to trade promote consumer avoidance of foreign-sounding products (Shimp and Sharma 1987). "Latte" is an Italian word and, most importantly, it is clearly not American in terms of its linguistic roots. Although the United States has no immediate conflict with Italy as it did with France in 2003, nationalistic sentiments are on the rise. People claim to prefer American products and to shun "foreign" goods, even though many products with foreign-sounding names are produced in the United States. Nonetheless, the mere appearance of foreignness may be sufficient for consumption to be affected by nationalistic sentiments. Nationalism is higher among conservatives than liberals; therefore, America-centric purchasing behavior by conservatives may be responsible for an association between latte drinking and liberalness.

Thus, in addition to evaluating the empirical basis of this basic claim, we test four potential hypotheses to explain this spurious relationship. The relationship between liberalness and latte drinking occurs because:

*H1: Liberals tend to live in urban areas that have many coffee shops and thus greater availability of lattes.* 

H2: Liberals tend to be wealthier and thus have more disposable income to spend on fancy coffees.

H3: Women are both more liberal than men and more likely to drink lattes.H4: Liberals have lower levels of nationalism than conservatives, thus leading them to be more accepting of foreign-sounding products.

### **METHODS**

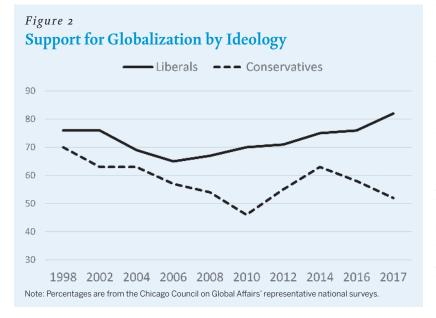
To examine our hypotheses, we begin with a representative national survey including self-reported coffee-drinking habits and ideology. More than 1,500 Americans were surveyed in 2014 by GfK Research Ltd. As a filter, respondents were asked, "How many days a week do you generally drink coffee?" Fully 72% of our sample reported being coffee drinkers, resulting in a sample of slightly more than 1,000 people and their coffee preferences. Those who have made specialty coffee shops ubiquitous, and more people now claim to purchase coffee in shops than make it for themselves at home or work (Brown 2015). The preference question was framed in such a way as to elicit people's preferences assuming access.

Ideology was measured on a traditional 7-point scale ranging from extremely conservative to extremely liberal. Household income was measured using 19 categories ranging from less than \$5,000 to more than \$175,000 annually. To operationalize the availability of coffee shops in a respondents' area, we used ZIP codes for respondents and matched them to the number of Starbucks located in their ZIP code area.<sup>2</sup> Although it is obvious that Starbucks is not the only place to obtain a latte, we were confident that where there were many coffee shops, there also were Starbucks coffee shops. The number of Starbucks per ZIP code in these data ranged from none (i.e., fully 39% of Americans do not have a nearby Starbucks!) to one ZIP code that included 16 unique Starbucks stores.

To examine the possibility that attitudes toward trade and globalization are responsible for the fact that liberals are more likely to drink lattes, we used an index of nationalism drawn from Rankin (2001) to assess whether respondents believe that the United States is superior to other countries. These questions asked people to respond on an agree–disagree scale to each of the following statements: (1) "In the United States, our people are not perfect, but our culture is superior to others"; (2) "I would rather be a citizen of America than of any other

Most importantly, the pattern so widely proposed turns out to be true: although only 16% of liberals prefer lattes, this percentage is significantly greater than the 9% of conservatives who prefer lattes.

reported drinking coffee once or more each week were then asked, "If you were ordering coffee in a coffee shop in the morning, what kind of coffee would you order?" Although not all Americans have equal access to coffee shops, large-scale national chains country in the world"; and (3) "The world would be a better place if people from other countries were more like Americans." These three questions formed a reliable index, with a Cronbach's alpha of 0.77.

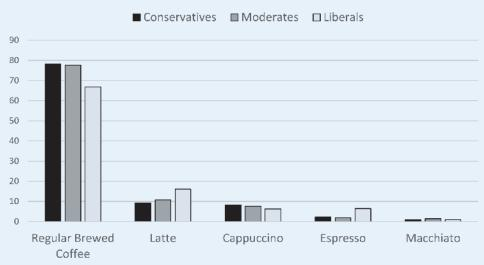


### RESULTS

First, we examine whether and how hot beverage preferences are related to ideology. Figure 3 reports the percentage of liberals, moderates, and conservatives who prefer various forms of coffee. There were no differences between liberals and conservatives in their propensity to like coffee in general. Overwhelmingly, most Americans prefer regular brewed coffee, even when offered an array of more exotic choices. This is true of liberals, conservatives, and moderates. However, this is not to suggest that there are no important ideological distinctions. As shown in figure 3, liberals are significantly less likely than conservatives and moderates to prefer regular brewed coffee. Most importantly, the pattern so widely proposed turns out to be true: although only 16% of liberals prefer lattes, this percentage is significantly greater than the 9% of conservatives who prefer lattes. Moderates fall in between with approximately 11% preferring lattes. Among other types of specialty coffees, there are no significant ideological differences among drinkers.

To simultaneously evaluate multiple predictors of latte drinking, we used probit regression, given our dichotomous outcome measure. As confirmed in the first column of table 1, liberalness on a 7-point scale significantly increases the probability of latte drinking. But what accounts for this pattern? One common approach to testing causal relationships is to dump a collection of demographic variables into the equation to determine whether the relationship survives these control variables. However, this approach is problematic for two reasons. First, when simultaneously incorporating many variables into an equation—even if the central relationship of interest reduces in strength and/or fades to insignificance—it is difficult to know which particular variable explained the spurious relationship. Second, incorporating more parameters into a model reduces the number of degrees of freedom, automatically making it more difficult to achieve statistical

## Figure 3 Coffee Preferences by Ideology



Notes: Data are from a representative national probability sample interviewed online by GfK, Ltd., in 2014 (N=1,053, coffee drinkers only). Comparisons among these three groups demonstrated significant differences by ideology groups for latte drinking (F=4.07, p<0.05) and for regular coffee drinking (F=7.04, p<0.01). Post hoc comparisons indicated that conservatives are significantly less likely to prefer lattes relative to both liberals and moderates; liberals are significantly less likely than conservatives or moderates to prefer regular brewed coffee. Other hot beverages were not preferred more by one ideology than another among a representative sample of American coffee drinkers.

significance, even if the variables included are not the reason for the spurious relationship.

To avoid these problems, we began using the most parsimonious approach, individually testing each potential explanation illustrated in figure 1 to determine whether any one succeeds in reducing or eliminating the spurious relationship. If no single explanation accounts for the relationship, then more complex models can be considered.

First, in table 1, model A, we consider differences in the availability of lattes by controlling for the number of Starbucks in each respondent's ZIP code area. Availability definitely matters; people residing in areas with more coffee shops are more likely to drink lattes. However, after including the availability predictor, the size of the coefficient corresponding to liberalness does not change; liberal ideology still predicts greater preferences for lattes to the same extent.

Second, in model B, we instead include income in the model as a predictor. Higher household incomes do, indeed, predict greater

> latte consumption. But again, the coefficient corresponding to liberalness does not change. Thus, there is little evidence that either income or the availability of coffee shops is the reason that liberals are more likely to drink lattes.

> Third, we test the hypothesis that gender may account for the positive correlation between liberalness and latte drinking. As shown in model C, women are more likely to prefer lattes than men. Nonetheless, gender has no effect on the predictive value of liberalness. The coefficient remains constant.

> Fourth, in model D, we test the hypothesis that this relationship results from the fact that liberals are less nationalistic than conservatives. Conservatives are more likely to shun foreign-sounding products; thus, nationalism may account for the positive relationship between latte drinking

## Table 1

### Predictors of Latte Drinking, Controlling for Potential Explanations

	Initial Model	Model A	Model B	Model C	Model D	Saturated Model
Liberalness	0.08 (0.03)*	0.08 (0.03)*	0.08 (0.06)*	0.08 (0.03)*	0.01 (0.04)	0.01 (0.04)
Availability of Coffee Shops		0.09 (0.03)*				0.10 (0.04)**
Income			0.05 (0.01)***			0.06 (0.01)***
Female Gender				0.26 (0.10)*		0.31 (0.12)**
Nationalism					-0.38 (0.09)***	-0.35 (0.09)***
Cutpoint	1.52 (0.14)	1.59 (0.15)	2.12 (0.21)	0.54 (0.26)	0.14 (0.33)	1.16 (0.40)
Sample Size	1,059	1,059	1,059	1,059	896	896

Notes: Entries are probit coefficients with standard errors in parentheses. Results are based on probit regressions with the dependent variable coded as Prefer Lattes (1) or Not (0). Liberalness is coded on a 7-point scale. Analysis based on the subsample of self-identified coffee drinkers.

and liberalness. As shown in model D, nationalism does indeed negatively predict latte drinking. Moreover, unlike the previous analyses, once nationalism is taken into account, the coefficient for liberalness diminishes from 0.08 (p<0.05) to 0.01, and it is no longer statistically significant. Although nationalism may not be the only possible explanation for the spurious relationship between liberalness and latte drinking, it is clearly the most powerful and parsimonious among those we examined.

The final column of table 1 shows the fully saturated model including all variables brought to bear on explaining this relationship. Interestingly, all of the additional variables—availability, income, gender, and nationalism—continue to significantly predict latte drinking. Nonetheless, it is purely the inclusion of nationalism that explains why this spurious relationship exists.

Our goal has been to explain why latte drinking is associated with liberal ideology. We did not seek a rigorous causal explanation for this relationship because it is most likely to be spurious. Instead, we sought an underlying reason for this somewhat illogical association. Our analyses suggest that nationalistic attitudes toward the superiority of one's country—and, by implication, its products—most parsimoniously explain this relationship. some historians to have been less about people's preferences for nonalcoholic beverages than a symbol of white Anglo-Saxon protestant nativism (Gusfield 1963), conservative disdain for the "latte liberal" is less about economic hypocrisy than about shunning all things foreign.

Affinities between lifestyle and ideology contribute to greater stereotyping and social fragmentation. If conservatives forego lattes because they sound Italian, then how can Americans ever hope to come together over beer (domestic or imported) and pizza? Likewise, many such product preferences are largely misguided, as is the case with coffee. In reality, almost all coffee in the United States, latte or otherwise, is imported from overseas. Small amounts of coffee are grown in Hawaii and Puerto Rico (both part of the United States), and Californians recently have attempted to grow "truly" American coffee. However, they have yet to produce something that is both affordable and palatable (Strom 2017).

So while a conservative might feel smug and patriotic avoiding a latte in favor of regular coffee, drinking either product on the Starbucks menu contributes to the international coffee economy as well as to the US domestic economy. Furthermore, if one had to

Affinities between lifestyle and ideology contribute to greater stereotyping and social fragmentation. If conservatives forego lattes because they sound Italian, then how can Americans ever hope to come together over beer (domestic or imported) and pizza?

### DISCUSSION

Why should liberals and conservatives differ systematically on hot beverage choices that have no apparent substantive relevance to political ideology? Our analyses suggest that attitudes toward foreign-sounding products are responsible for the fact that conservatives are less likely to drink lattes than liberals. Conservatives shun lattes because they sound foreign. Foreign-sounding produce has been a death knell for conservative support at least since Michael Dukakis suggested that farmers in the breadbasket of America cure their economic malaise by growing Belgian endive.

These results suggest a fundamental reinterpretation of what it means to be a "latte liberal." The phrase does not suggest fiscal hypocrisy, as it might if income were the main reason liberals were more likely to drink lattes. Instead, the term highlights the more positive attitude of liberals toward globalization. Drinking lattes thus should be interpreted as a statement about one's willingness to embrace open markets. Liberals are more likely to embrace the contributions of other countries to US culture and to favor international trade.

It is worth noting, however, that behavior based on product misperceptions can work both ways. Many quintessentially "American" products are not, after all, American. For example, the official Major League baseball is handmade in Costa Rica and the iconic Radio Flyer red wagon, as well as most American flags, are made overseas. Even Barbie now hails from Hong Kong. Nevertheless, consumers are unlikely to be concerned about such purchases because they *sound* so obviously American.

In reality, most products today are multinationals. They involve materials from multiple places and therefore are not "made" in any one place. Just as the temperance movement was argued by select a product that contributes more to the domestic economy, it would be the latte because of the added milk. The United States is the single largest producer of cow's milk in the world (Agricultural Marketing Resource Center 2012); therefore, by purchasing lattes, liberals are going the extra yard for the domestic economy.

### NOTES

- For the uninitiated, when a caffè latte is ordered in the United States ("latte" here for short; in Italy, ordering a latte produces a glass of milk), it consists of a shot of espresso mixed with 6 to 8 ounces of steamed milk and topped with foam.
- 2. These data were downloaded from the company website as of September 2015.

#### REFERENCES

- Agricultural Marketing Resource Center. 2012. *Fluid Milk Profile*. Available at www. agmrc.org/commodities-products/livestock/dairy/fluid-milk-profile.
- Brooks, David. 1997. "The Rise of the Latte Town." Weekly Standard, September 15.
- Brown, Nick. 2015. "Inside Zagat's 2015 Coffee Consumer Trends Survey." *Daily Coffee News by Roast Magazine*, March 2. Available at https://dailycoffeenews.com/2015/03/02/inside-zagats-2015-coffee-consumer-trends-survey.
- DellaPosta, Daniel, Yongren Shi, and Michael Macy. 2015. "Why Do Liberals Drink Lattes?" *American Journal of Sociology* 120 (5): 1473–511.
- Fischer, Claude S., and Greggor Mattson. 2009. "Is America Fragmenting?" Annual Review of Sociology 35 (1): 435–55.
- Gusfield, Joseph R. 1963. Symbolic Crusade: Status Politics and the American Temperance Movement. Urbana: University of Illinois Press.
- Hernandez, Peggy. 2015. "Women Want Lattes, Men Want Espresso." Boston Globe, March 10. Available at www.bostonglobe.com/lifestyle/food-dining/2015/03/10/ women-want-lattes-men-want-espresso/hoHp1Il03UFxoH7xsfFfTP/story.html.
- Hersch, Eitan. 2015. *Hacking the Electorate: How Campaigns Perceive Voters*. New York: Cambridge University Press.
- Kelly, Jon. 2014. "Why Are Lattes Associated with Liberals?" BBC News Magazine, October 6. Available at http://www.bbc.com/news/magazine-29449037.

- Kittilson, Miki Caul. 2016. "Gender and Political Behavior." Oxford Research Encyclopedia of Politics. Available at http://politics.oxfordre.com/view/10.1093/ acrefore/9780190228637.001.0001/acrefore-9780190228637-e-71.
- Loughlin, Sean. 2003. "House Cafeterias Change Names for 'French' Fries and 'French' Toast." *CNN*, March 12. Available at www.cnn.com/2003/ALLPOLITICS/ 03/11/sprj.irq.fries.
- Pandya, Sonal S., and Rajkumar Venkatesan. 2016. "French Roast: Consumer Response to International Conflict—Evidence from Supermarket Scanner Data." *Review of Economics and Statistics* 98 (1): 42–56.
- Rankin, David M. 2001. "Identities, Interests, and Imports." *Political Behavior* 23 (4): 351–76.
- Rogers, Ed. 2014. "The Insiders: Why the 'Latte Salute' Is a Big Deal." *Washington Post*, September 25. Available at www.washingtonpost.com/blogs/post-partisan/ wp/2014/09/25/the-insiders-why-the-latte-salute-is-a-big-deal.
- Shimp, Terence A., and Subhash Sharma. 1987. "Consumer Ethnocentrism: Construction and Validation of the CETSCALE." *Journal of Marketing Research* 24 (3): 280–89.

Socialmention.com. 2017. Search for "latte liberal" in "ALL" sources on July 11, 2017.

- Strom, Stephanie. 2017. "Your Coffee Is from Where? California?" New York Times, May 26. Available at www.nytimes.com/2017/05/26/business/your-coffee-is-fromwhere-california.html.
- Timpf, Katherine. 2015. "Op Ed: Hating Pumpkin Spice Lattes Is Sexist." *National Review*, October 5. Available at www.nationalreview.com/article/425108/student-op-ed-hating-pumpkin-spice-lattes-sexist-katherine-timpf.
- Tourjee, Diana, and Leila Ettachfini. 2017. "At Starbucks, Men Open up about the Stigma of Pumpkin Spice Lattes." *Broadly*, September 6. Available at https:// broadly.vice.com/en\_us/article/qvvy87/at-starbucks-men-open-up-about-thestigma-of-pumpkin-spice-lattes.